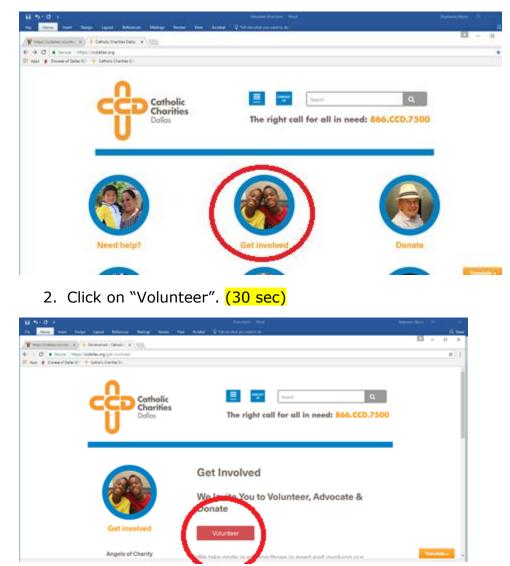
HOW TO BECOME AN APPROVED VOLUNTEER AT CCD

TOTAL Estimated Time to Complete Volunteer Application: 85 minutes or 1 hour 25 minutes

STEP ONE: SIGN UP FOR VOLUNTEER ORIENTATION

1. Go to <u>www.ccdallas.org</u>. Click on "Get Involved". (1 min)



3. Select "New Volunteers". (30 sec)



4. Click on the yellow "Sign Up" button to begin your volunteer application. (30 sec)



5. Select "Create an Account". (30 sec)

CCP Catholic Charities Dallas	
Webcome to the Catholic Charities Dallas Valuntees Janwork: New Valuntees: Become an approved volunteer today Singly create an account and register for Online Volunteer Orientation. Returning Valunteer: Volumer opportunity, manage your current volunteer opportunities, and more. Questional: Want to schedule your orientation im- present? Contact our Volunteer Coordinator at withinteer(butOddsLong or 460-801.0136.	Sign In Username Password Berrie Bagerie Character Character

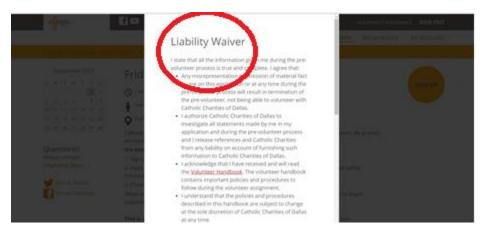
6. Create a Username and Password. (2 min)

efer inte	fo
	Accesses Profile Complete
	Create an Account
	Welcome to Catholic Charities Dallas Volunteer Networkl Choose a username and password. To proceed with registration, click "Next" bow. Welcome to Charities. Username

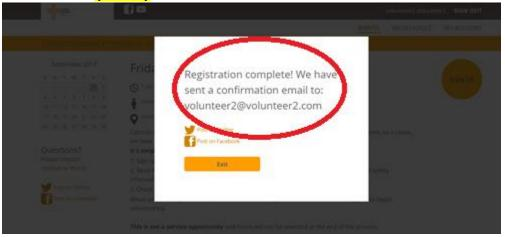
7. Fill out profile completely. (5-7 min)

	Applant Polds Complete
	Profile Information
	4 Back
	Complete the form below.
	indicates required field
	Full Name (For Key, New Map, Sz., at Sr., phase type the profile at the beginning of your first name.)
	Profishade Latt
	* for 14 Lat
	Date of Birth (mm/dd/)yyy)
	Some of our volunteer opportunities require volunteers of a certain age. If you are under the age of 18, please email our volunteer coordinator at:
	volunteer@ccdallas.org
	Alarmin P and P Node
	Free all & defenses
0 Calaat	Email Address
8. Select	
	Next. <mark>(30 sec)</mark>
	Next. (30 sec)
	Next. (30 sec) Complete Congratulations! You have created a
	Next. (30 sec) Complete Congratulations! You have created a user account. Next, use your account to
	Next. (30 sec)
	Next. (30 sec)

9. Read and sign liability waiver. Be sure to read all documents in liability waiver. (5 min)



10.Registration is Complete. Check your email for the rest of the Online Orientation. (1 min)



STEP TWO: Complete References, Safe Environment & Background Check

1. This is the email, follow the steps to complete the application. (30 sec)

Welcome to the Online Volunteer Orientation for Catholic Charities Dallas!
All the information you need to complete the orientation process is in this email. Please read carefully to make sure you don't miss any important details.
Complete the Online Orientation in 3 Steps To complete the Orientation process, and to ensure that everyone who volunteers at Catholic Charities has a great experience, here are the next steps:
1. References: Volunteers must have three (3) references complete & submit our online reference check form. Simply email this link to three people (cannot be relatives): <u>https://ccdallas.org/volunteer-reference-form/</u>
2. Safe Environment: Volunteers must complete Safe Environment training in the Diocese of Dallas to ensure their safety and that of the vulnerable people we serve. The Safe Environment Training Video & response questions can be found here: https://ccdallas.org/volunteer/volunteer-volunteer-volunteer-safety-video/
3. Background Check: You will receive an email from our Volunteer Coordinator in 1-3 business days asking you to login to your VolunteerHub account where you will be prompted to complete your background check
Last but not least, you'll receive a call from one of our Volunteer Liaisons to complete your Interview and to give you the opportunity to ask any questions you might have.
You have already completed your application and acknowledged that you have received and will read the following:
Catholic Charities Dallas Volunteer Handbook
Catholic Charities Dallas Safety Handbook
Roman Catholic Diocese of Dallas Computer Systems and Internet Use Policy
Roman Catholic Diocese of Dallas Social Media Policy
Roman Catholic Diocese of Dallas Safe Environment Handbook
As soon as your Volunteer Approval Process is complete, our Volunteer Coordinator will email you to invite you to begin volunteering!
If you have any questions along the way, please do not hesitate to contact us at <u>volunteer@ccdallas.org</u> or 469-801-8134.

2. Email this link to three people (cannot be relatives): <u>https://ccdallas.org/volunteer-reference-form/ (10 min)</u>



3. Watch the Safe Environment Video by clicking on the following link: <u>https://ccdallas.org/volunteer/volunteer-opportunities/volunteer-safety-video/</u>

Be sure to answer the questions following the video and submit. (30 minutes)

****If you are already Safe Environment cleared, please email a copy of your Safe Environment Certificate to: smyers@ccdallas.org .

Leadership	Mission Statement of the Safe Environment Program in the
Archangels Men's Network Events	Diocese of Dallas
Join the Archangels Men's Network	
Volunteer	
Volunteer Opportunities	
Volunteer Safety Video	
Volunteer Reference Form	(\blacktriangleright)
New Volunteers	\smile
Current Volunteers	
Volunteer Groups	
Photo Galleries	► 00.00 ================================
	As you watch the video, please answer the questions below
	concerning key pieces of information. Your answers will be
	submitted to our Volunteer Coordinator to ensure
	completion of Safe Environment Training and will serve as

4. This is the email you will receive from our Volunteer Coordinator in 1-3 business days asking you to login to your VolunteerHub account where you will be prompted to complete your background check. (30 sec)

Please log back in to your Volunteer Profile <u>here</u> and you will be asked to initiate your **Background Check.**

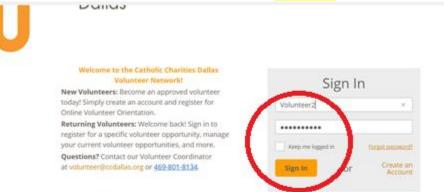
Then, make sure that the other steps of your Online Orientation are complete... **1. References**: Volunteers must have three (3) references complete & submit our online reference check form. Simply email this link to three people (cannot be relatives): https://ccdallas.org/volunteer-reference-form/

2. Safe Environment: Volunteers must complete Safe Environment training in the Diocese of Dallas to ensure their safety and that of the vulnerable people we serve. The Safe Environment Training Video & response questions can be found here: https://ccdallas.org/safe-environment-training-for-volunteers

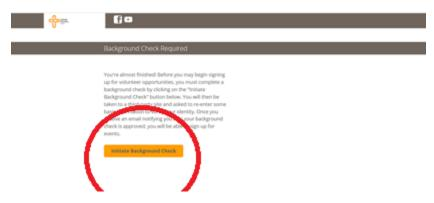
When we have your Background Check ready, your completed References, and your Safe Environment Training response questions, we will call you for your Volunteer Interview!

Then, you'll be ready to begin volunteering!

5. Log back into your VolunteerHub account. (30 sec)



Select "Initiate Background Check" and follow the steps to submit. (15 min)



- 7. You will receive an email/phone call from a CCD Mission Area staff member to schedule your phone interview. This is the last step of the volunteer application. (interview 5-10 min)
- 8. After completing the interview, you are ready to volunteer. To sign up for events, log back into your VolunteerHub portal and select "Events".
- 9. Any questions, comments, or concerns, contact the Volunteer Manager, Stephanie Myers, at 469-801-8134 or smyers@ccdallas.org.